





UX/UI Features & Benefits

DaXtra Search Release 0.31

April, 2018

01

Contents

02	Overview
03	General UI & Style
05	Search
06	Popups
07	Results
80	Candidate/CV View
09	Compare Candidates

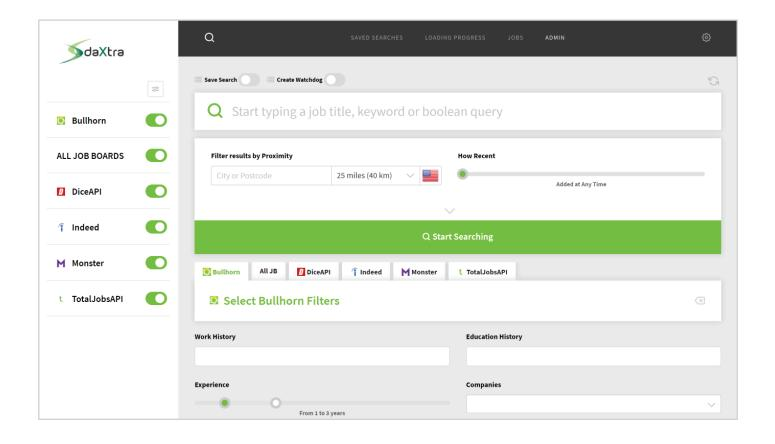
Overview

Project Aims

This document outlines the UX and UI changes included in the 0.31 release of DaXtra Search.

The broad aims of the UX/UI project were to:

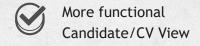
- Simplify UI controls to make it easier for users to engage with common tasks
- Provide enhanced user feedback around actions and features
- · Make it easier for new users to onboard the system with minimal training required
- Make better use of space in various areas of the system in order to improve efficiency, ease-of-use and workflow for users on the platform as a whole

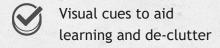


Main Focus Areas



Redesign of the main Search Screen





General UI & Style

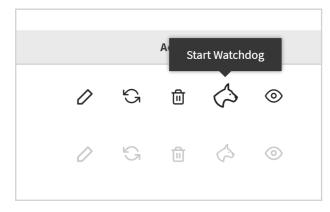
Visual Navigation

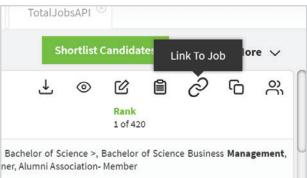
A whole range of views throughout the system now include icons rather than wording to represent user actions.

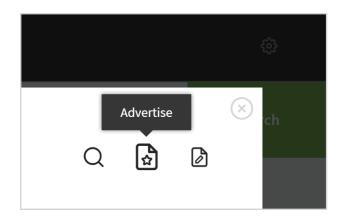
The icons used are mostly commonly recongnisable, and are skeuomorphic, meaning that they are a visual depiction of the action they represent. This should not only help users to recognise them quickly, but also to learn them more easily when they are new to the system, rather than having to spend time reading labels.

Icons are used consistently throughout the system, so users should start to expect a certain icon to perform a particular task when they see it in another context. If they aren't sure, hovering over an icon will show its tooltip describing the action.

The desired effect of this was to declutter the workspaces and allow actions to be instantly reconisable, rather than having multiple buttons of the same styling which the user needs to read over and over again.







Benefits



Actions are easy to learn for new users



Space and focus is given back to the information




Clean design which is easy to navigate by eye

General UI & Style

Navigation

The navigation style across the entire system has been updated and consolidated. On the main (dark) navigation bar the main areas are represented by icons: a magnifying glass icon for Search, a list icon for Results, and a cog wheel on the far right to represent User Settings. Other main sections can be accessed from the central area of the navigation, and your current location is shown by the icon which is highlighted in bright white.

The inner navigation (white bar - tabbed) holds all of the subsections within a main section, which function as tabs so that the user can switch between them without the page reloading. These appear throughout the system for consistency and ease of learning.



Benefits



Consistent design aids user learning



Easy to navigate and find sections



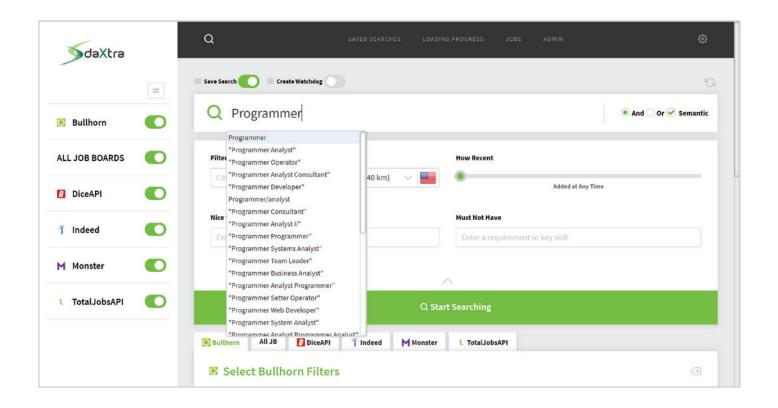
User's location on system is easy to see

Search

Search Page Redesign

The entire look and feel of the main Search page has been updated:

- The search bar is larger, more prominent and more akin to those in widely used search-based applications
- Defaults to basic search fields, but can be expanded to inlcude And/Or/Semantic controls and Nice To Have/Must Not Have
- Job Boards are divided into tabbed sections underneath the main search and can be easily navigated between
- New UI features include slider controls for Recency and Experience, newly designed calendars for date range, icons for clearing, refreshing and viewing user lists, and large prominent search button



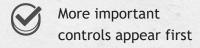
Benefits



Clear and simple basic search controls



Sticky button and back-to-top for easy movement



Popups

Popup Style

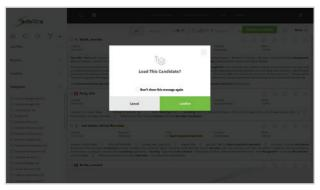
The style of popups throughout the system has been unified, with the closing mechanism and presentation of main actions now consistent across all.

When there is a single main action it is presented as a full-width button at the bottom of the popup, and when there are several actions, the primary one is represented by a green button in the bottom right, and secondary actions as grey buttons to the left of it.

This should mean that it is always easy and instinctive for users to know what they are supposed to do in any given view, and should quickly learn where to look for certain types of actions.

Active items, such as included terms on the Semantic Expansion popup, are always clearly highlighted in Search green, and some popups, such as the Job/Vacancy Details popup, also have actions represented by the same familiar icon set for ease of recognition.







Benefits



Consistent popup layout aids learning



Clear active/inactive styles help recognition



Consistent controls unify the experience

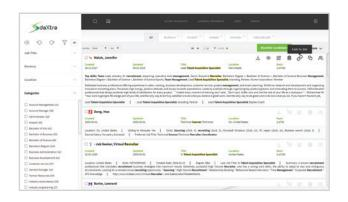
Results

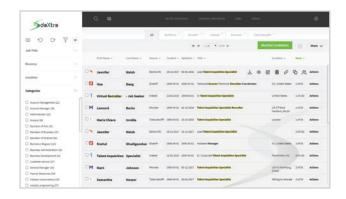
Card View

The new Results card view features dismiss-able tabs for easy removal of any included job board, familiar icon actions for main tasks, an updated layout for easy scanning of candidate info, and updated filter controls in the left-hand panel for clear application of filter criteria.

List View

Switch to list view easily by clicking the list icon next to the shortlist button, then it is possible to see snippets and key skills summaries by hovering over the candidate name, access the icon actions in a rollout menu under the word "Actions" on each candidate row, and sort table sections by clicking the column heading.





Benefits



Clear design makes for easy scanning



Icon actions are easy to recognise quickly



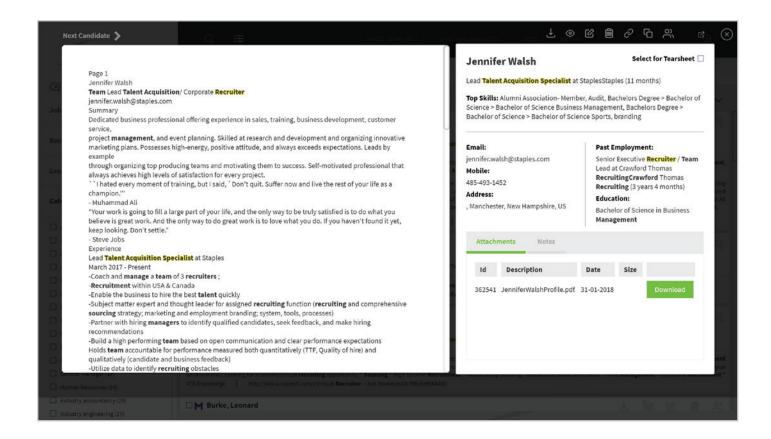
Accordion filter panels allow quick filtering

Candidate View

Candidate/CV/Resume View

The new candidate view maximises available screen space to allow for a better, more efficient workspace. The new CV preview area on the left side is much larger and easier to view, at the same time as being able to see candidate details in a panel on the right, or view attachments/notes in the tabbed section below the main info. Again, the new icon set is used for main actions, and it is also possible to move between candidates easily, or pop candidates out into a new tab with a click of the action buttons.

These updates should make working in the candidate view feel much easier and more productive, and consistent across job boards.



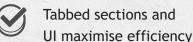
Benefits



Larger CV view allows easier reading



See more info on screen with less scrolling

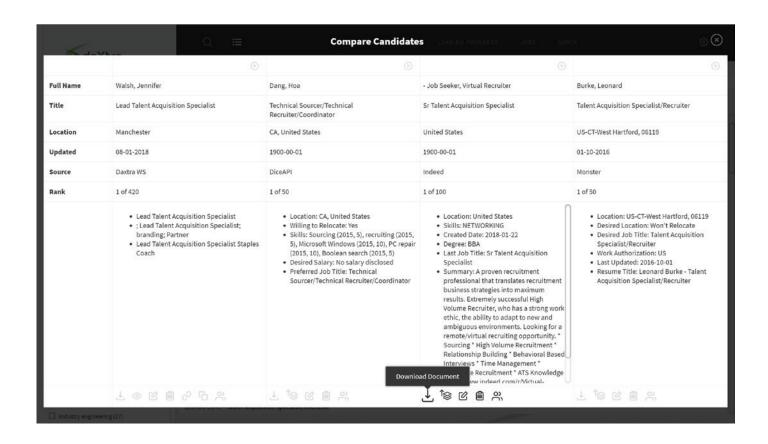


Compare Candidates

Comparison View

Updates to the comparison view include scrolling content sections, written actions replaced by the icon set actions, and sections now occupy an equal width, no matter how many candidates have been selected for comparison (max is still at 5).

The updated view is clearer and easier to navigate with candidates occupying equal width, and candidates can be easily dismissed from view using the familiar cross icons.



Benefits



Equal width for more comfortable reading



Scrolling info sections preserve layout



Consistent icon actions for familiarity